CHANDRA

TRACK LIGHTING

Track Fixture











ne CHANDRA series track lighting fixture is specifically designed for e retail environment. It distinguishes itself with its sleek look, variety	DATE				
optical options, and a series of accessories to adapt to every ossible scenario. The installation of accessories on this product is	PROJECT NAME				
nply a breeze. This enables fast deployment of fixtures around ores for reconfigurations of products. This product comes at	TYPE				
andard 90 CRI, but also caters for lighting experts with a high-GAI Samut Area Index) option for an enhanced visual effect on	QTY				
oducts.	ORDERING CODE	AE-TL-CD12			

120 V	INPUT VOLTAGE
0.9	POWER FACTOR
Triac dimming	DIMMING
<20%	TOTAL HARMONIC DISTORTION (THD)

OPERATING & ELECTRICAL

PERFORMA	NCE
LUMENS PER WATT	86 LPW at 90CRI
POWER CONSUMPTION	20W
DISTRIBUTION	Narrow flood, Flood, Wide flood

MECHANICAL & HOUSING			
HOUSING Aluminum die cast			
LENS Highly durable polycarbonate and high transmittance lens			
FINISH Black, White, Silver			
POWER SUPPLY	Y Factory wired electronic LED driver		
LED BOARD COB			

APPLICATION CONDITION

AMBIENT TEMPERATURE -10 °C to 35°C

COMPATIBLE MOUNTING

MOUNTING

Global
Halo
Lightolier

WARRANTY

SYSTEM WARRANTY - 5 YEARS

Eralux will warrant defective drivers, LEDs and boards for 5 years from the date of purchase. This warranty is valid only if the fixture is installed and used as per installation guides and specifications. If a defect is present, Eralux will send drivers and boards at no fee with a thorough replacement instructions along with instructions on the return of the defective parts back to Eralux.

LUMEN MAINTENANCE - L70 at 50,000 hours

Rated for 70% initial lumen output at 50,000 hours of operation, operated at 25°C ambient temperature; per guidelines published by the Illuminating Engineering Society (IES)



DATE	
PROJECT NAME	
TYPE	
QTY	
ORDERING CODE	AE-TL-CD12

ORDERING GUIDE

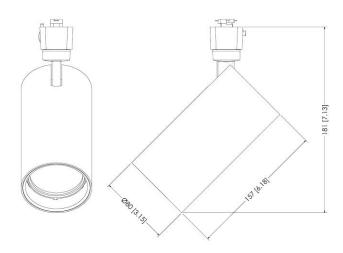
EXAMPLE: AE-TL-CD12NFP30J1BK

FIXTURE FAMILY	VOLTAGE	DISTRIBUTION	CRI	ССТ	ADAPTER	FINISH	
AE-TL-CD	12						
AE-TL-CD ERALUX Chandra Series track light	12 120V	NF Narrow Flood 13° light distribution 20 watts: 1,720 lumens	P Premium 90 CRI	27 2700K CCT	J1 Juno mounting system	BK Black powder coat finish	
		at 90CRI 3000K CBCP: 15783 @ 90 CRI		30 3000K CCT	G1 Global	White powder	
		FL Flood 25°		OCCON CCT	mounting system		
		light distribution 20 watts: 1,720 lumens at 90CRI 3000K		35 3500K CCT	H1 Halo mounting	coat finish	
		CBCP: 7333 @ 90 CRI	S* Superior	superior	system	sv	
		WF	HIGH GAI		L1	Silver powder coat finish	
		Wide Flood 35° light distribution 20 watts: 1,720 lumens at 90CRI 3000K		40 4000K CCT	Lightolier mounting system		
		di /ocki oook					

^{*} Available only at 3000K & 3500K

PRODUCT DIMENSIONS

AE-TL-CD12XXXXXXXXX Weight: 0.940 kg





DATE	
PROJECT NAME	
TYPE	
QTY	
ORDERING CODE	AE-TL-CD12

LUMEN ESTIMATE

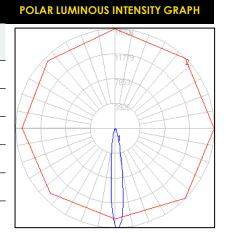
Lumen output varies based on CCT and CRI. An estimate of lumen output of the various CCT/CRI combinations, use correction factors as per table below:

LUMEN ESTIMATE ADJUSTMENT FACTORS			
CCT	3000K	3500K	4000K
PREMIUM (90CRI)	1	1.03	1.06
CLASS A	.90	.96	N/A

PHOTOMETRIC DATA

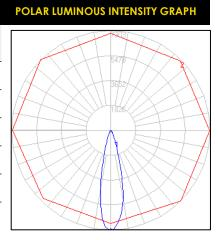
AE-TL-CD12NF20P30XXXX

	ZONAL LUMEN SUMMARY				
	ZONE	LUMENS	% OF FIXTURE		
	0-20°	1348.83	79.30		
_	0-30°	1545.98	90.90		
_	0-40°	1618.58	95.20		
_	0-60°	1659.99	97.60		
_	0-80°	1669.31	98.20		
	0-90°	1673.87	98.40		



AE-TL-CD12FL20P30XXXX

ZONAL LUMEN SUMMARY				
ZONE	LUMENS	% OF FIXTURE		
0-20°	1234.44	75.20		
0-30°	1453.48	88.50		
0-40°	1543.37	94.00		
0-60°	1603.31	97.60		
0-80°	1612.7	98.20		
0-90°	1616.62	98.40		



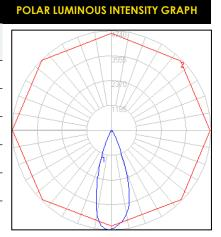


DATE	
PROJECT NAME	
TYPE	
QTY	
ORDERING CODE	AE-TL-CD12

PHOTOMETRIC DATA (CONTINUE)

AE-TL-CD12WF20P30XXXX

ZONAL LUMEN SUMMARY				
ZONE	LUMENS	% OF FIXTURE		
0-20°	1214.27	70.00		
0-30°	1561.95	90.00		
0-40°	1647.39	94.90		
0-60°	1695.17	97.70		
0-80°	1704.35	98.20		
0-90°	1708.51	98.40		



DIMMER COMPATIBILITY LIST

TRIAC/ELV Dimmer @120VAC
Lutron DV-600P
Lutron DVELV-303P
Lutron NTELV-600
Lutron MAELV-600
Lutron SELV-300P
Lutron DVLV-600P
Lutron NFTU-5A
Lutron CTCL-153P
Lutron GL-600H
Lutron S-600P

ACCESSORIES

Ordered separately, field installed

FIXTURE FAMILY	ACCESSORY	PICTURE
AE-TL-CD-		
AE-TL-CD-	HX Hexcell Louver	
	SNT-BK Snoot Black	
	SNT-WH Snoot White	

eralux[®] **CHANDRA**

TRACK LIGHTING
Track Fixture

DATE	
PROJECT NAME	
TYPE	
QTY	
ORDERING CODE	AE-TL-CD12

