FOGO

OUTDOOR PRODUCTS Outdoor Wall Pack Light



The Fogo adjustable wall packs are high-efficacy luminaires with a machined finished die-cast aluminum shell. It features an adjustable head, so the beam can be aimed in various positions. It is POWER/ CCT switchable with input voltage ranges between 120 and 347V which makes it suitable in different projects and scenarios.







eralux

PREMIUM



DATE						
PROJECT NAME						
TYPE						
QTY						
ORDERING CODE	AE-WP-FG	-	-TCP	-CA	-	-

OPERATING & ELECTRICAL				
INPUT VOLTAGE	120-347V			
POWER FACTOR	0.9			
DIMMING	0-10V			
TOTAL HARMONIC DISTORTION (THD)	<20%			

PERFORMA	NCE
LUMENS PER WATT	120 LPW at 80CRI
POWER CONSUMPTION	75/60/45W 25/20/15W
BEAM ANGLE	65° X 95°

MECHANICAL & HOUSING				
HOUSING	Aluminum die cast housing for superior heat dissipation, strength, and rigidity.			
LENS	Highly durable, UV resistant polycarbonate lens ensures high efficiency light output for a clean, evenly illuminated surface with minimal glare. High transmittance lens allowing for a smooth, diffused light pattern.			
FINISH	Powder coat finish for the toughest outdoor conditions. Available in black, bronze and white finishes.			
POWER SUPPLY	Factory wired electronic LED driver			
LED BOARD	LED Array			

APPLICATION CONDITION					
OPERATING TEMPERATURE	-40 to 45°C				
STORAGE TEMPERATURE	-40 to 70°C				
PROTECTION	Wet location				

COMPATIBLE MOUNTING

MOUNTING WALL MOUNT

WARRANTY

SYSTEM WARRANTY - 5 YEARS

Eralux will warrant defective drivers, LEDs and boards for 5 years from the date of purchase. This warranty is valid only if the fixture is installed and used as per installation guides and specifications. If a defect is present, Eralux will send drivers and boards at no fee with a thorough replacement instructions along with instructions on the return of the defective parts back to Eralux.

LUMEN MAINTENANCE - L70 at 50,000 hours

Rated for 70% initial lumen output at 50,000 hours of operation, operated at 25°C ambient temperature; per guidelines published by the Illuminating Engineering Society (IES). (L70 at 50,000 hours)



"DesignLights Consortium® (DLC) qualified product. Not all versions of this product may be DLC qualified. Please Qualified check the DLC Products List www.designlights.org/QPL to confirm which versions are qualified"



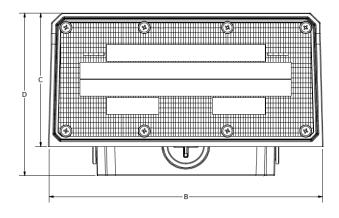
DATE						
PROJECT NAME						
TYPE						
QTY						
ORDERING CODE	AE-WP-FG	-	-TCP	-CA	-	-

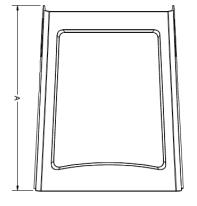
ORDERING GUIDE

EXAMPLE: AE-WP-FG-75W-TCP-CA-D

FIXTURE FAMILY	POWER	ССТ	INPUT VOLTAGE	CONTROLS	FINISH
AE-WP-FG-		-TCP	-CA	-	
AE-WP-FG- ERALUX FOGO outdoor wall pack light fixture	25W Watt adjustable: 25W/20W/15W	TCP CCT selectable 30/40/50k	CA 120-347Vac input voltage range	-D 0-10V Dimming	-BZ Bronze powder coat finish
	75W Watt adjustable: 75W/60W/45W			-P Photocell	-BK Black powder coat finish
				-EM Emergency Battery Back up	-WH White powder coat finish

PRODUCT DIMENSIONS






POWER	A	В	С	D
25W	8.05"	6.5"	3.15"	3.94"
75W	11.06"	8.5"	3.94"	4.49''



DATE						
PROJECT NAME						
TYPE						
QTY						
ORDERING CODE	AE-WP-FG	-	-TCP	-CA	-	-


ACCESSORIES

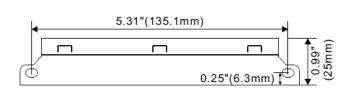
EMERGENCY LED DRIVER (Comes with exterior junction box)



Introducing a UL-listed emergency lighting solution for the US and Canada, featuring high output voltage, self-testing, and overcharge/discharge protection. Compliant with UL924 and CSA C22.2 NO.141, it's suitable for field or factory installation and integrates seamlessly with LED drivers. With low energy consumption and Title20 compliance, it offers 8W emergency power options, a quick 24-hour recharge time, and 1.5-hour discharge time.


DRIVER DIMENSIONS





BATTERY DIMENSIONS

8/15W VERSION







DATE						
PROJECT NAME						
TYPE						
QTY						
ORDERING CODE	AE-WP-FG	-	-TCP	-CA	-	-

LUMEN ESTIMATE

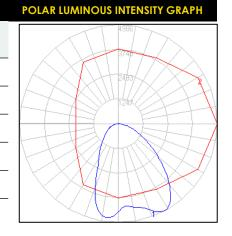
Lumen output varies based on CCT and CRI. An estimate of lumen output of the various CCT/CRI combinations, use correction factors as per table below:

LUMEN ESTIMATE ADJUSTMENT FACTORS					
CCT	3000K	4000K	5000K		
NORMAL (70CRI)	0.94	0.97	1		

PHOTOMETRIC DATA

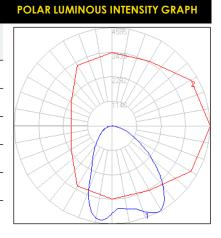
AE-WP-FG-75W-TCP-CA-D 3000K CCT 75 WATTS

ZONAL LUMEN SUMMARY					
ZONE	LUMENS	% OF FIXTURE			
0-20°	1640.43	15.5			
0-30°	3399.84	32			
0-40°	5391.93	50.8			
0-60°	8800.19	82.9			
0-80°	10370.14	97.7			
0-90°	10481.61	98.7			



AE-WP-FG-75W-TCP-CA-D 4000K CCT 75 WATTS

ZONAL LUMEN SUMMARY				
ZONE	LUMENS	% OF FIXTURE		
0-20°	1516.75	15.5		
0-30°	3142.78	32		
0-40°	4984.34	50.8		
0-60°	8134.78	82.9		
0-80°	9584.44	97.7		
0-90°	9687.77	98.7		





DATE						
PROJECT NAME						
TYPE						
QTY						
ORDERING CODE	AE-WP-FG	-	-TCP	-CA	-	-

LUMEN ESTIMATE

AE-WP-FG-25W-TCP-CA-D 3000K CCT 25 WATTS

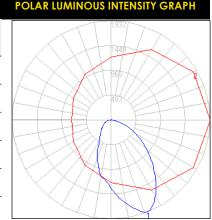
AE-WP-FG-25W-TCP-CA-D 4000K CCT 25 WATTS

	ZONA	ZONAL LUMEN SUMMARY					
	ZONE	LUMENS	% OF FIXTURE				
	0-20°	519.62	14.5				
	0-30°	1105.24	30.9				
	0-40°	1765.27	49.3				
	0-60°	2922.13	81.6				
_	0-80°	3489.43	97.4				
	0-90°	3539.7	98.8				

19807	
1 1485	
-	
	×
- I/ X XX\\\\\\\\\X/X	1
	11
495	
-	\
	/
	-/
	\mathcal{J}
	- //
-	2/
_ \	
DOLAR LUMANNOUS INTENSITY CRAR	

POLAR LUMINOUS INTENSITY GRAPH

ZONA	ZONAL LUMEN SUMMARY				
ZONE	LUMENS	% OF FIXTURE			
0-20°	510.06	14.4			
0-30°	1086.77	30.7			
0-40°	1738.04	49.2			
0-60°	2881.48	81.5			
0-80°	3444.2	97.4			
0-90°	3494.37	98.9			



DLC MODELS

DLC MODELS	PRODUCT ID			
AE-WP-FG-75W-TCP-CA-[D,P]-[Blank, BZ,BK,WH]	S-LWCZFF			
AE-WP-FG-25W-TCP-CA-[D,P]-[Blank, BZ,BK,WH]	S-NCFHL7			

eralux® **FOGO OUTDOOR PRODUCTS** Outdoor Wall Pack Light

DATE						
PROJECT NAME						
TYPE						
QTY						
ORDERING CODE	AE-WP-FG	-	-TCP	-CA	-	-



Aluminum die-cast for superior heat management, enhanced waterproofing to withstand harsh weather conditions.

PERFORMANCE

POWER / CCT SWITCHABLE.

IT comes in two versions; 20/30/40W and 45/60/70W. Both Versions are CCT switchable 30/40/50K.

CCT & POWER

Switch between a variety of powers and CCT based on the desired output and color temperature

Accessoires

Comes with Photocell or EMBB with an IP65 exterior junction Box.

ADJUSTABLE DESIGN

Easy to adjust lamp head allows you to manipulate the lamp head from 0 to 90 degrees.

