ZORRO ELITE

OUTDOOR PRODUCTS

Outdoor area light

The ZORRO ELITE series is the next generation of area lights. This fixtures has selectable power and CCT. It also features different mounting methods and a variety of light distribution patters, which will allow you to tailor your outdoor lighting requirements. Our fixture comes standard with a 3 pin NEMA base as well as a 20KV SPD.

			rranty	IP	65	
	w	~	-т			
	AE-OD-ZRE -					PREMIUM eralux IP65

eralu

5 years /

OPERATING & ELECTRICAL				
INPUT VOLTAGE	120-347 V			
POWER FACTOR	0.9			
DIMMING	0 – 10 V dimming			
TOTAL HARMONIC DISTORTION (THD)	<20%			

PERFORMANCE					
LUMENS PER WATT	~130 LPW at 80CR				
POWER CONSUMPTION	70/100/150W and 200/240/300W				
DISTRIBUTION	Туре 2 Туре 3 Туре 4 Туре 5				

MECHANICAL & HOUSING

HOUSING	Aluminum die cast housing for superior heat dissipation, strength, and rigidity critical to long LED system life.
LENS	Highly durable polycarbonate lens ensures high efficiency light output for a clean, evenly illuminated surface with minimal glare. High transmittance lens allowing for a smooth, diffused light pattern.
FINISH	Bronze powder coat fade and abrasion resistant finish for the toughest outdoor conditions.
POWER SUPPLY	Factory wired electronic LED driver
LED BOARD	Discrete LED Chips

APPLICATION CONDITION				
AMBIENT TEMPERATURE RANGE	-40°C to 45°C			
PROTECTION	Fixture and driver IP65 rated, IK08 impact resistance			
SURGE PROTECTION	6kV line to ground, 6kV line to line			

COMPATIBLE MOUNTING				
MOUNTING	Direct, Slip fitter Trunnion(Yoke mounting) U Bracket Floodlight mount			

WARRANTY

SYSTEM WARRANTY – 5 YEARS

Eralux will warrant defective drivers, LEDs and boards for 5 years from the date of purchase. This warranty is valid only if the fixture is installed and used as per installation guides and specifications. If a defect is present, Eralux will send drivers and boards at no fee with a thorough replacement instructions along with instructions on the return of the defective parts back to Eralux.

LUMEN MAINTENANCE - L70 at 50,000 hours

Rated for 70% initial lumen output at 50,000 hours of operation, operated at 25°C ambient temperature; per guidelines published by the Illuminating Engineering Society (IES)

CODE				
APPLICATI				
AMBIENT TEMPERATURE RANGE			-40°C	C to 4
PROTECTION	Fixture a IKC	nd driv)8 impo		

ERALUX Incorporation All Rights Reserved. Any information provided is subject to change without notice. All values are typical values when 10measured under normal laboratory conditions.

ЭI	JTD	OOR	PRO	DU	CTS

Outdoor area light

DATE							
PROJECT NAME							
TYPE							
QTY							
ORDERING CODE	AE-OD-ZRE	-	w	-CA	-	-т	-

ORDERING GUIDE

FIXTURE FAMILY	POWER	VOLTAGE	CONTROLS	DISTRIBUTION	MOUNTING TYPE
AE-OD-ZRE	- W	-CA	-	-T	-
AE-OD-ZRE ERALUX ZORRO ELITE Series Outdoor Area Light fixture in	-150W* 70/100/150W power selectable; 9,100/13,000/19,500 lumens; 3000K/4000K/5000K** CCT switchable	-CA 120 – 347 V input voltage range	-D 0-10V dimming	-тз Туре 3	-A Slip Fitter -B Direct mount
Light fixture in Bronze Finish	-300W* 200/240/300W power selectable; 26,000/31,200/39,000 lumens;		-P photocell	- T4 Type 4	-C Yoke mount -D No Mounting
	3000K/4000K/5000K ** CCT switchable		-MS Motion sensor	-15 Type 5	-E U Bracket Floodlight Mount

*Static power available upon request – Lumen output will remain the same for the listed power **Static CCT available upon request – Lumen output will remain the same for the listed power

ACCESSORIES

Ordered separately, field installed

	PART NUMBER	DESCRIPTION	PICTURE
	AE-OD-ZRE-PHOTOCELL	Photocell providing fixture the feature to automatically turn on or off depending on sunlight	
_	AE-OD-ZRE-MOTIONSENSOR	Remote control sensor that allows to activate timer, control dimming as well as activate or deactivate motion feature	

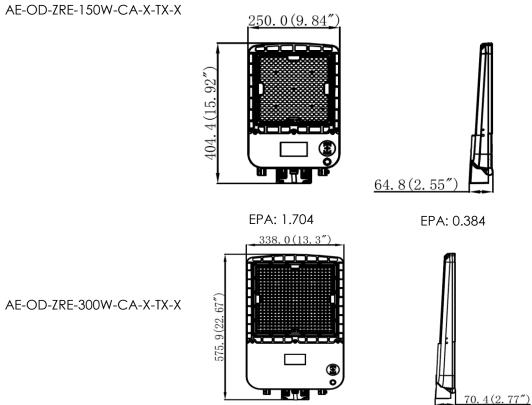
eralux[®] ZORRO ELITE OUTDOOR PRODUCTS

Outdoor area light

DATE						
PROJECT NAME						
TYPE						
QTY						
ORDERING CODE	AE-OD-ZRE	-	W -CA -	-т	-	

EPA: 0.528

PRODUCT DIMENSIONS (in mm / inches)



B-U-G RATING

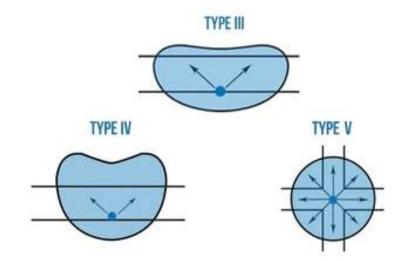
EPA: 2.508

POWER	DISTRIBUTIION	B-U-G	POWER	DISTRIBUTIION	B-U-G
	T3	B3-U2-G3		T3	B4-U3-G3
70W	T4	B3-U2-G3	200W	T4	B3-U3-G3
	T5	B3-U2-G3		T5	B5-U3-G3
	T3	B3-U3-G3		T3	B4-U3-G4
100W	T4	B3-U2-G3	240W	T4	B4-U3-G4
	T5	B4-U3-G3		T5	B4-U3-G4
	тз	B3-U2-G3		T3	B4-U3-G4
150W	T4	B3-U3-G3	300W	T4	B5-U3-G4
	T5	B4-U3-G4		T5	B5-U3-G5

eralux®	DATE PROJECT NAME						
ZORRO ELITE	TYPE						
DUTDOOR PRODUCTS	QTY						
Dutdoor Area Light	ORDERING CODE	AE-OD-ZRE	- w	-ca	-	-т	-

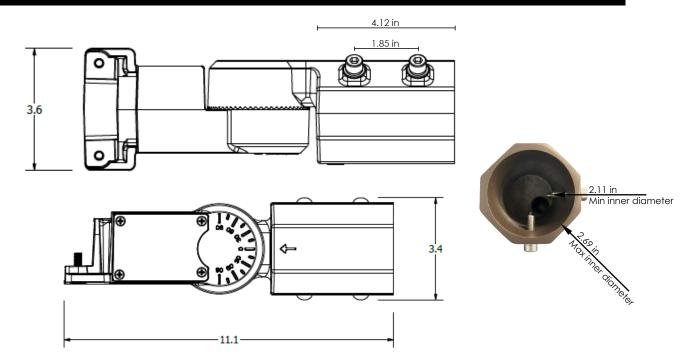
LIGHT DISTRIBUTION

С



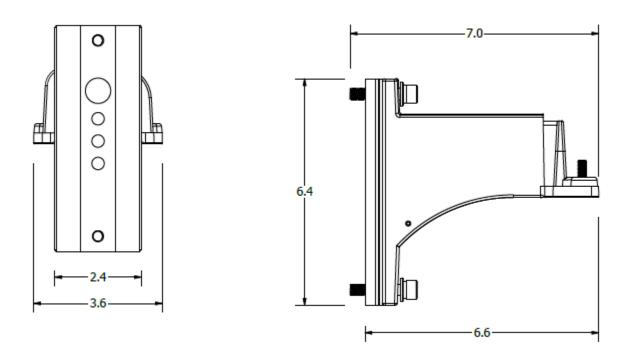
BRACKETS DIMENSIONS(IN INCHES)

TYPE A : SLIP FITTER

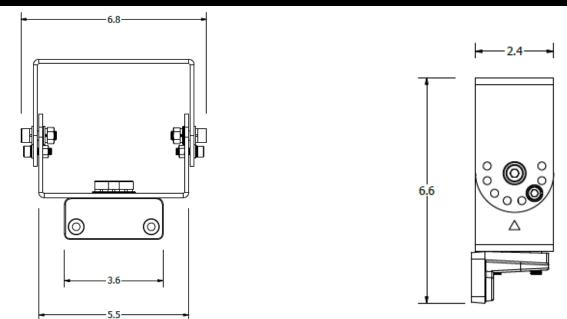


eralux®	DATE PROJECT NAME				 	
ZORRO ELITE	TYPE					
OUTDOOR PRODUCTS	QTY					
Outdoor Area Light	ORDERING CODE	AE-OD-ZRE	- w	-CA -	-т	-

TYPE B: DIRECT MOUNT

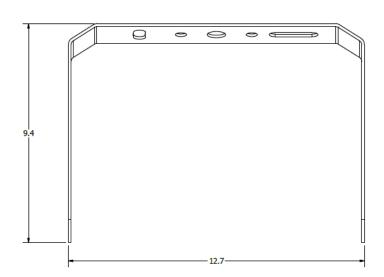


TYPE C : YOKE MOUNT



eralux®	DATE PROJECT NAME				
ZORRO ELITE	TYPE				
OUTDOOR PRODUCTS	QTY				
Outdoor Area Light	ORDERING CODE	AE-OD-ZRE	- w	-CA	-

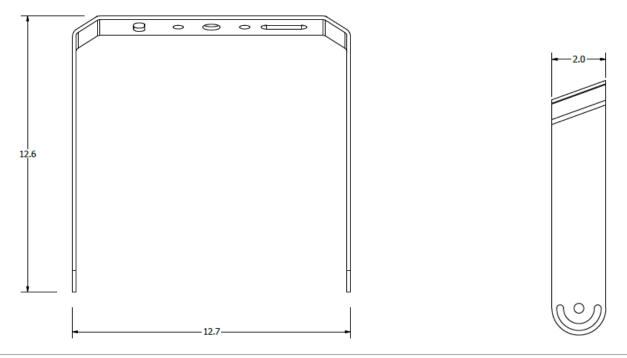
TYPE E : U BRACKET FLOOD LIGHT MOUNT (150W)





-т

TYPE E : U BRACKET FLOOD LIGHT MOUNT (300W)



ERALUX Incorporation All Rights Reserved. Any information provided is subject to change without notice. All values are typical values when measured under normal laboratory conditions.

eralux[®] ZORRO ELITE

OUTDOOR PRODUCTS

Outdoor area light

DATE							
PROJECT NAME							
TYPE							
QTY							
ORDERING CODE	AE-OD-ZRE	-	w	-CA	-	-т	-

LUMEN ESTIMATE

Lumen output varies based on CCT and CRI. An estimate of lumen output of the various CCT/CRI combinations, use correction factors as per table below:

LUMEN ESTIMATE ADJUSTMENT FACTORS									
CCT	3000K	4000K	5000K						
NORMAL (80CRI)	0.96	1.00	1.03						

PHOTOMETRIC DATA

	ZON	AL LUMEN SUM	MARY	POLAR LUMINOUS INTENSITY GRAPH
AE-OD-ZRE-300W-CA-X-	ZONE	LUMENS	% OF FIXTURE	4507
T3-X (200w & 5000k)	0-20°	2184.36	7.60	
.200w	0-30°	4931.79	17.20	3851
.5000k CCT	0-40°	8812.4	30.80	
.TYPE 3 DISTRIBUTION	0-60°	19626.43	68.50	
	0-80°	27869.81	97.30	
	0-90°	28304.09	98.80	

ZONAL LUMEN SUMMARY

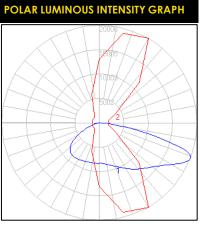
AE-OD-ZRE-300W-CA-X-T3-X (300W & 5000K)

.300W

.5000K CCT

. TYPE 3 DISTRUBTION

LONAL LONER SOMMARY									
ZONE	LUMENS	% OF FIXTURE							
0-20°	3192.66	7.40							
0-30°	7208.72	16.80							
0-40°	12908.84	30.10							
0-60°	28506.13	66.50							
0-80°	41429.41	96.60							
0-90°	42390.7	98.90							



OUTDOOR PRODUCTS Outdoor area light

DATE							
PROJECT NAME							
TYPE							
QTY							
ORDERING CODE	AE-OD-ZRE	-	w	-CA	-	-т	-

PHOTOMETRIC DATA

	ZON	ZONAL LUMEN SUMMARY		ZONAL LUMEN SUM		ZONAL LUMEN SUMMARY		POLAR LUMINOUS INTENSITY GRAF
AE-OD-ZRE-300W-CA-X-	ZONE	LUMENS	% OF FIXTURE	16570				
T4-X (200w & 5000k)	0-20°	4183.83	8.50					
.300w	0-30°	9259.84	18.80	4143				
.5000k CCT	0-40°	16192.55	32.90					
.TYPE 4 DISTRIBUTION	0-60°	33974.38	69.00					
	0-80°	48001.65	97.50					
	0-90°	48667.65	98.80					

	ZONAL LUMEN SUMMARY			POLAR LUMINOUS INTENSITY GRAPH
AE-OD-ZRE-300W-CA-X-	ZONE	LUMENS	% OF FIXTURE	524
T5-X (200W & 5000K)	0-20°	1130.36	4.40	3455
.300W	0-30°	2752.46	10.80	748
.5000K CCT	0-40°	5324.9	20.80	
. TYPE 5 DISTRUBTION	0-60°	13913.9	54.30	
	0-80°	24562.35	95.90	
	0-90°	25296.31	98.80	

OUTDOOR PRODUCTS

Outdoor area light

DATE							
PROJECT NAME							
TYPE							
QTY							
ORDERING CODE	AE-OD-ZRE	-	w	-CA	-	-т	-

	ZONAL LUMEN SUMMARY		
AE-OD-ZRE-300W-CA-X-	ZONE	LUMENS	% OF FIXTURE
T5-X (300W & 5000K)	0-20°	1866.57	4.00
.300W	0-30°	4270.9	9.10
.5000K CCT	0-40°	7694.66	17.00
. TYPE 5 DISTRUBTION	0-60°	20517.36	43.80
	0-80°	43069.93	92.00
	0-90°	46255.49	98.00

DIMMER COMPATIBILITY LIST

0-10V Dimmer
LUTRON DVSTV
LUTRON NTSTV-DV
LUTRON DVTV
LEVITON AWSMT-7DW
LEVITON DD710-BDZ
LEVITON DS710-10Z
LEGRAND WS4FBL3PTC
LEGRAND RH4FBL3PTC
COOPER SF10P
HUBBLE LHD-IRS3-N-WH

DLC MODELS

PRODUCT ID	DLC MODEL
S-GB2CF8	AE-OD-ZRE-300W-CA-[D,PIR,PTC,MS,PIP,MSP,PR,P,BT]-[Blank,T4]
S-JPVO7R	AE-OD-ZRE-150W-CA-[D,PIR,PTC,MS,PIP,MSP,PR,P,BT]-[Blank,T4]

OUTDOOR PRODUCTS Outdoor area light

DATE							
PROJECT NAME							
TYPE							
QTY							
ORDERING CODE	AE-OD-ZRE	-	w	-CA	-	-т	-

OVERVIEW



MOUNTING METHOD

Select from slip fitter, direct, yoke and even U bracket flood mount to have the area light mounted however needed.

PROTECTION

Integrated surge protector, LED fixture and driver IP65 rated and IK08 protection allows the Zorro Elite to be protected against harsh environmental conditions.



PREMIUM DESIGN & MATERIALS

Aluminum die cast housing for superior thermal heat dissipation, strength, and rigidity. Due to the fins structure and airflow holes, this will allow better heat dissipation and prevent lens deforming and water breaking in.



SELECTIVITY

With selectable on field power and color temperature, this fixture enables you to customize your unique fixture to your project space.