# **ASTELLANO EVOLVE**

#### **OUTDOOR PRODUCTS**

Outdoor wall pack light

The Astellano Evolve is the traditional wall packs enhanced with progressive led technologies, photocell, among others. The wall pack delivers up to 120 LPW in a variety of power and CCT options. The Astellano Evolve comes a power switchable capability that can provide various power options. It is heavy-duty aluminum die cast housing, is fully sealed to be dirt proof and proven to withstand the outdoor elements. The Astellano is the living proof where performance can be found in long standing traditional products.









55°C

Wet location

DATE				
PROJECT NAME				
TYPE				
QTY				
ORDERING CODE	AE-WP-WP-01-			-

OPERATING & ELECTRICAL					
INPUT VOLTAGE	120-277V, 120-347V				
POWER FACTOR	0.9				
DIMMING	0-10V external dimming down to 10%				
TOTAL HARMONIC DISTORTION (THD)	<20%				

PERFORMANCE							
LUMENS PER WATT	120 LPW at 80CRI						
POWER	40, 60, 90,120W						
BEAM ANGLE	90° x 100°						

MECHANICAL & HOUSING				
HOUSING	Aluminum die cast housing for superior heat dissipation, strength, and rigidity.			
LENS	UV resistant, shatterproof glass lens ensures high efficiency light output for a clean, evenly illuminated surface with minimal glare. High transmittance lens allowing for a smooth, diffused light pattern.			
FINISH	Powder coat finish for the toughest outdoor conditions. Available in black and bronze color options.			
POWER SUPPLY	Factory wired electronic LED driver			
LED BOARD	Light emitted source			

APPLICATION CO	NDITION
MBIENT TEMPERATURE RANGE	-35°C to

**PROTECTION** 

# COMPATIBLE MOUNTING

**MOUNTING** Surface, wall mounted

#### WARRANTY

#### **SYSTEM WARRANTY - 5 YEARS**

Eralux will warrant defective drivers, LEDs and boards for 5 years from the date of purchase. This warranty is valid only if the fixture is installed and used as per installation guides and specifications. If a defect is present, Eralux will send drivers and boards at no fee with a thorough replacement instructions along with instructions on the return of the defective parts back to Eralux.

#### LUMEN MAINTENANCE - L85 at 50,000 hours

Rated for 85% initial lumen output at 50,000 hours of operation, operated at 25°C ambient temperature; per guidelines published by the Illuminating Engineering Society (IES)

# eralux° **ASTELLANO EVOLVE**

OUTDOOR PRODUCTS
Outdoor wall pack light

DATE				
PROJECT NAME				
TYPE				
QTY				
ORDERING CODE	AE-WP-WP-01-		-	-

#### **ORDERING GUIDE**

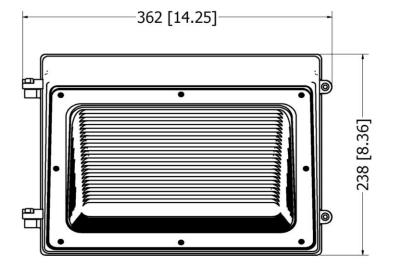
#### EXAMPLE: AE-WP-WP01-060D40-M-BK

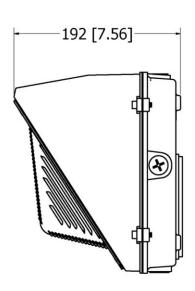
FIXTURE FAMILY	POWER	CONTROLS	ССТ	VOLTAGE	Finish
AE-WP-WP01-				-	-
AE-WP-WP01- ERALUX Astellano GEN2 Series	060 60 watts: 7200 lumens 40 watts: 4800 lumens	D 0-10V external dimming down	<b>35</b> 3500K CCT	[BLANK] 120-277V	-BK Black powder coat finish
outdoor wall pack light fixture	30 watts: 3600 lumens 20 watts: 2400 lumens	to 10%			-вz
120	120	-	<b>40</b>		Bronze powder coat finish
	120 watts: 14400 lumens 100 watts: 12000 lumens 90 watts: 10800 lumens 80 watts: 9600 lumens  7D Photocell with Dimming  50 5000K CCT		1 4000K CC1	- <b>M</b> 120-347V	-WH* White powder coat
			50 wans. 9600 formers		
			JOOOK CC1		Aluminum (RAL9006) powder coat finish

<sup>\*</sup> Contact manufacturer for lead time

### PRODUCT DIMENSIONS (in mm)

AE-WP-WP01





# eralux° **ASTELLANO EVOLVE**

OUTDOOR PRODUCTS
Outdoor wall pack light

DATE				
PROJECT NAME				
TYPE				
QTY				
ORDERING CODE	AE-WP-WP-01-		-	-

#### **ACCESSORIES**

Ordered separately, field installed

FIXTURE FAMILY	GUARD	FINISH
AE-WP-AS	-RS	-
AE-WP-AS ERALUX Astellano Series outdoor area light fixture	-RS Rotatable shield guard	-BK Black powder coat finish
		-BZ Bronze powder coat finish

FIXTURE FAMILY	GUARD
AE-WP-AS	-wG
AE-WP-AS ERALUX Astellano Series outdoor area light fixture	<b>-WG</b> Wire Guard





Wire guard

Rotatable shield guard

#### **LUMEN ESTIMATE**

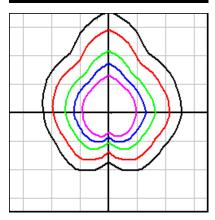
Lumen output varies based on CCT and CRI. An estimate of lumen output of the various CCT/CRI combinations, use correction factors as per table below:

LUMEN ESTIMATE ADJUSTMENT FACTORS								
CCT	2700K	3000K	3500K	4000K				
NORMAL (80CRI)	.91	.94	.97	1				

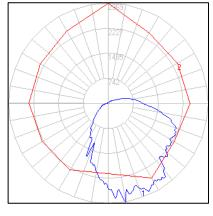
#### PHOTOMETRIC DATA

AE-WP-WP01-060D40-XX





# POLAR LUMINOUS INTENSITY GRAPHS



# eralux° **ASTELLANO EVOLVE**

OUTDOOR PRODUCTS
Outdoor wall pack light

DATE				
PROJECT NAME				
TYPE				
QTY				
ORDERING CODE	AE-WP-WP-01-		-	-

# **OVERVIEW**







### PREMIUM MATERIALS

Aluminium die-cast housing for superior heat dissipation and fixture structural strength.

### **ACCESSORIES**

Can be equipped with photocell, EMBB





# **GLASS LENS**

UV resistant, shatterproof glass lens ensures high efficiency light output for an evenly illuminated surface.

# **MULTIPLE FINISHES**

Comes in Bronze, Black, White and potentially other finishes to blend in your space.