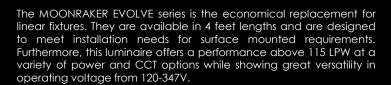
MOONRAKER EVOLVE

LINEAR FIXTURES

Led Linear Wraparound Fixture











DATE	
PROJECT NAME	
TYPE	
QTY	
ORDERING CODE	AE-SF-MRE-04-3248N

OPERATING & ELECTRICAL		
INPUT VOLTAGE	120-347V	
POWER FACTOR	0.9	
DIMMING	0-10V	
TOTAL HARMONIC DISTORTION (THD)	<20%	

PERFORMANCE				
LUMENS PER WATT 108~115 LPW at 80CRI				
POWER 32 40 48				
DISTRIBUTION Lambertian				

MECHANICAL & HOUSING			
HOUSING	22-gauge painted sheet metal		
LENS	PMMA lens		
FINISH	White		
POWER SUPPLY	Factory wired electronic LED driver		
LED BOARD	LED Array		

APPLICATION CONDITION

AMBIENT TEMPERTURE -20°C to 45°C

COMPATIBLE MOUNTING

Surface

MOUNTING
Suspension
(optional accessories)

WARRANTY

SYSTEM WARRANTY - 5 YEARS

Eralux will warrant defective drivers, LEDs and boards for 5 years from the date of purchase. This warranty is valid only if the fixture is installed and used as per installation guides and specifications. If a defect is present, Eralux will send drivers and boards at no fee with a thorough replacement instructions along with instructions on the return of the defective parts back to Eralux.

LUMEN MAINTENANCE - L85 at 50,000 hours

Rated for 85% initial lumen output at more than 50,000 hours of operation, operated at 25°C ambient temperature; per guidelines published by the Illuminating Engineering Society (IES).



"Not all product variations listed on this page are DLC qualified with the LUNA designation. Visit https://qpl.designlights.org/ to confirm qualification."

eralux® MOONRAKER EVOLVE

LINEAR FIXTURES
Led Linear Wraparound Fixture

DATE	
PROJECT NAME	
TYPE	
QTY	
ORDERING CODE	AE-SF-MRE-04-3248N

ORDERING GUIDE

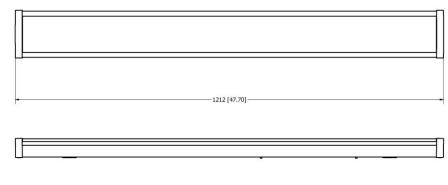
				.3248N	

FIXTURE FAMILY	LENGTH	POWER	сст
AE-SF-MRE-	04-	3248	N
AE-SF-MRE Moonraker Evolve linear wraparound fixture 120-347Vac	04 4FT length	3248 Switchable Power 48 watts: 5,520 lumens 40 watts: 4,600 lumens 32 watts: 3,680 lumens	N 80 CRI 3500K, 4000K, 5000K CCT Switchable

CAUTION: If there are multiple fixtures connected to the same 0-10V dimming line, a 0-10V controller must be considered to enable consistent dimming across the fixtures. Failure to do so will lead to inconsistent dimming and behaviors in the fixtures. Single switch is not recommended for controlling multiple fixtures simultaneously.

PRODUCT DIMENSIONS

AE-SF-MRE-04-3248N





TECHNICAL REQUIREMENTS - DLC MODEL

TECHNICAL REQUIREMENTS VERSION	PRODUCT ID	MODEL NUMBER
5.1	PJA8UYAX	AE-SF-MRE-04-3248N

LUMEN ESTIMATE

Lumen output varies based on CCT and CRI. An estimate of lumen output of the various CCT/CRI combinations, use correction factors as per table below:

LUMEN ESTIMATE ADJUSTMENT FACTORS			
CCT	3500K	4000K	5000K
NORMAL (80CRI)	0.97	1	1.03

eralux® MOONRAKER EVOLVE

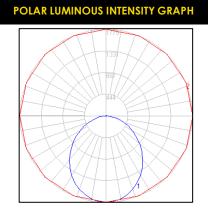
LINEAR FIXTURES
Led Linear Wraparound Fixture

DATE	
PROJECT NAME	
TYPE	
QTY	
ORDERING CODE	AE-SF-MRE-04-3248N

PHOTOMETRIC DATA

AE-SF-MRE-04-3248N (3500K) 40 WATTS 3500K CCT

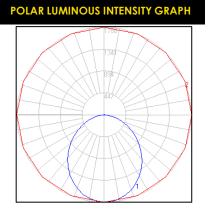
ZONAL LUMEN SUMMARY				
ZONE	LUMENS	% OF FIXTURE		
0-20°	639.06	14.40		
0-30°	1331.96	30.00		
0-40°	2128.77	47.90		
0-60°	3569.99	80.40		
0-80°	4320.07	97.20		
0-90°	4406.82	99.20		



AE-SF-MRE-04-3248N (5000K) 40 WATTS 5000K CCT

ZONAL LUMEN SUMMART				
ZONE	LUMENS	% OF FIXTURE		
0-20°	643.76	14.40		
0-30°	1341.51	30.00		
0-40°	2143.68	47.90		
0-60°	3593.33	80.40		
0-80°	4348.21	97.30		
0-90°	4436.45	99.20		

7ONAL LUMEN SUMMARY



DIMMER COMPATIBILITY LIST

0-10V Dimmer
LUTRON NTSTV-DV
LUTRON NFTV
LUTRON DVTV
LUTRON DVSTV
LEVITON IP710
LEVITON DS710
LEGRAND RH4FBL3PW

eralux° MOONRAKER EVOLVE

LINEAR FIXTURES
Led Linear Wraparound Fixture

DATE	
PROJECT NAME	
TYPE	
QTY	
ORDERING CODE	AE-SF-MRE-04-3248N

OVERVIEW

