OUTDOOR LED LIGHT

Architectural Bollard | Dark Sky | Turtle Safe

The SPLINTER bollard is an elegant lighting solution for your outdoor spaces, available in two power options and three-color temperature choices. Crafted from durable materials, it is built to endure the toughest weather conditions. Its innovative optical system ensures effective illumination while minimizing glare. The distinctive "smiley face" design adds a unique touch to your surroundings.

Applications: Garden | Orchard | Walkway | Pathway

PROJECT			
PN			
ACCESSORY PN			
NOTES			

QTY

DATE

d Dynamic Menu					
Order Information	Page 2				
Dimensions	Page 3				
Accessories	Page 4				
Photometric Data	Page 5				

Install Instruction link

SPECIFICATIONS

Input Voltage	120-277V		
Power Factor	>0.9		
Total Harmonic Distortion	<20%		
Dimming	0-10V dimming		
CRI	70 CRI		
ССТ	30K 40K 50K		
Efficacy	~120 lm/W		
Power	14W 24W		
Ambient Temperature Range	-40°C to 50°C		
Mounting Options	Concrete anchor mount		
Fixture Finish	Black		
Protection	IP66 dust and water resistance IK10 impact resistance 2KV surge protector		
Distribution	Type 5		
Height	35 inch		





eralux®

TYPE

ACC. QTY

PRODUCT FEATURES







PRODUCT CERTIFICATIONS











SYSTEM WARRANTY – 5 YEARS

Eralux will warrant defective drivers, LEDs and boards for 5 years from the date of purchase. This warranty is valid only if the fixture is installed and used as per installation guides and specifications. If a defect is present, Eralux will send drivers and boards at no fee with a thorough replacement instructions along with instructions on the return of the defective parts back to Eralux.

LUMEN MAINTENANCE - L70 at 50,000 hours

Rated for 70% initial lumen output at 50,000 hours of operation, operated at 25°C ambient temperature; per guidelines published by the Illuminating Engineering Society (IES).

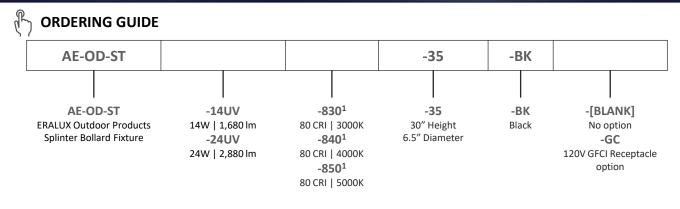


Option

OUTDOOR LED LIGHT

Fixture Family

Architectural Bollard | Dark Sky | Turtle Safe



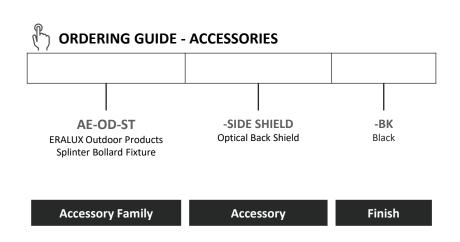
CRI & CCT

Height

Finish

Power

ORDERING GUIDE - TURTLE SAFE -14UV **AE-OD-ST -8TS** -35 -BK **AE-OD-ST** -14UV -8TS -BK -[BLANK] -35 **ERALUX Outdoor Products** 14W | 1,680 lm Amber Turtle 30" Height Black No option Splinter Bollard Fixture Safe 6.5" Diameter -GC 80 CRI 120V GFCI Receptacle option **Fixture Family CRI & CCT Finish Power** Height Option



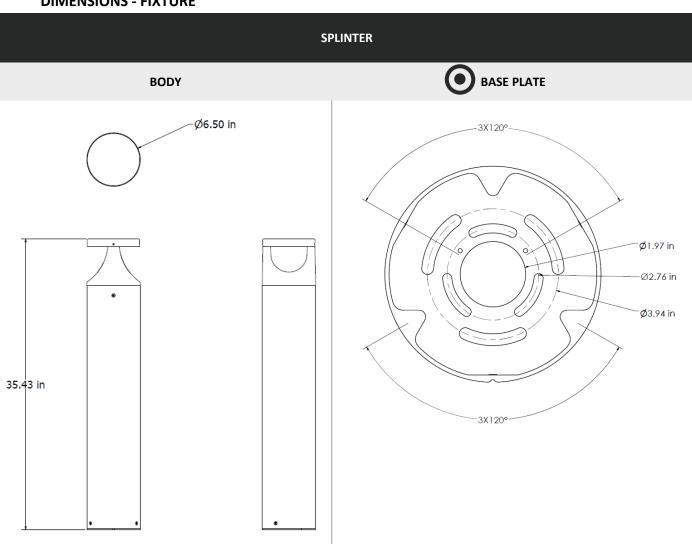
^{1.} Only products with 3000K CCT or lower are DarkSky approved.

eralux®

OUTDOOR LED LIGHT

Architectural Bollard | Dark Sky | Turtle Safe

DIMENSIONS - FIXTURE





Architectural Bollard | Dark Sky | Turtle Safe



ACCESSORIES

OPTICAL SHIELD							
Code	Description	Picture					
AE-OD-ST-SIDE SHIELD-BK	Side Shield to direct light from one face only						

B-U-G RATING

Power	BUG
14W	B1-U0-G1
24W	B2-U1-G2

GFCI RECEPTACLE

- Factory installed GFCI outlet option, output voltage 120V with safety flap.
- Exterior cover easy locking system sealed from water intrusion.

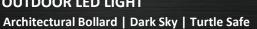


Compliant with Dark Sky requirements only for 3000K

- · Restrict the amount of upward-directed light
- · Avoid glare
- · Avoid over-lighting
- Utilize dimming and other appropriate lighting controls
- Minimize short-wavelength (bluish) light in the nighttime environment (reduce light pollution).



OUTDOOR LED LIGHT





PHOTOMETRIC DATA

PART NU	MBER	ZON	IAL LUMEN SU	MMARY	POLAR LUMINOUS INTENSITY	ISO FOOTCANDLE PLOT
AE-OD-ST-14UV-8	340-35-BK-XX	Zone	Lumens	% Fixture	T5	Distance in units of mounting height (3 ft)
Wattage	14W	0-20°	1.44	0.1	1347	4 3 2 1 0 1 2 3
ССТ	4000K	0-30°	15.97	1.2		3 2
Distribution	T5	0-40°	88.38	6.8		1
		0-60°	677.37	52.3		0
		0-80°	1276.01	98.5		1
		0-90°	1295.87	100		2
					•	3 4
						■ 5 fc ■ 1 fc ■ 0.2 fc

PART NUI	MBER	ZON	NAL LUMEN SU	MMARY	POLAR LUMINOUS INTENSITY	ISO FOOTCANDLE PLOT
AE-OD-ST-24UV-840-35-BK-XX		Zone	Lumens	% Fixture	Т5	Distance in units of mounting height (3 ft)
Wattage	24W	0-20°	2.82	0.1	2393	4 3 2 1 0 1 2 3
ССТ	4000K	0-30°	31	1.4	1197	3
Distribution	T5	0-40°	173.39	7.8	1936	1
		0-60°	1296.53	58.3		
		0-80°	2190.83	98.6		1
		0-90°	2222.16	100		2
						3 4
						■ 5 fc ■ 1 fc ■ 0.2 fc

PART NU	MBER	ZON	NAL LUMEN SU	MMARY	POLAR LUMINOUS INTENSITY	ISO FOOTCANDLE PLOT
AE-OD-ST-24UV-8	330-35-BK-XX	Zone	Lumens	% Fixture	T5	Distance in units of mounting height (3 ft)
Wattage	24W	0-20°	1.55	0.1	P4541	4 3 2 1 0 1 2 3
сст	3000K	0-30°	22.95	1		3 2
Distribution	T5	0-40°	148.92	6.4		i
		0-60°	1216.43	52		
		0-80°	2291.18	98		1
		0-90°	2325.74	99.5		2
						4
						■ 5 fc ■ 1 fc ■ 0.2 fc



OUTDOOR LED LIGHT

Architectural Bollard | Dark Sky | Turtle Safe

OVERVIEW



Innovative Design

- Aluminum die cast housing and fins for better heat dissipation
- Highly robust polycarbonate and high transmittance lens.





Mounting Available

Concrete anchor mount





Multiple Options

- 2 different powers options.
- Optical back Shield
- 3 different CCTs











- Protected against dust ingress.
- Protected against water jets
- Impact resistant
- 2KV surge protector



Accessories Side shield





Turtle Safe

- Avoid and minimize lighting impact to sea turtles
- Produces long wavelength above 560nm (580 nm) which is amber light





Dark Sky

Dark sky compliance with 3000K CCT and black finish





Tests And Certifications





