

VADOR EVOLVE

LINEAR FIXTURES

Tri-proof Linear Fixture

The VADOR EVOLVE Series is an energy-efficient and economical LED linear fixture designed for harsh environment and industrial suited applications where dust and water resistance are necessary. This fixture is configured with adjustable power and CCT switches that can cover most of your project needs. Integrated lens and module plate that makes the installation process simply a breeze.









IP 66

DATE					
PROJECT NAME					
TYPE					
QTY					
ORDERING CODE	AE-SF-VDE-CA	-	-	-010-8XX	-

OPERATING & ELECTRICAL				
INPUT VOLTAGE	120-347V			
POWER FACTOR	>0.9			
DIMMING	0-10V			
TOTAL HARMONIC DISTORTION (THD)	<20%			

PERFORMANCE

LUMENS PER WATT

~130 LPW at 5000K, 80 CRI 4 FT ~130 LPW at 5000K, 80 CRI 4 FT ~137 LPW at at 5000K, 80 CRI 8 FT

POWER

LED BOARD

Adjustable 25/20/15W 54/46/38W 90/75/65W

120°

BEAM ANGLE

MECHANICAL & HOUSING

HOUSING	Light gray polycarbonate housing and stainless-steel latches
LENS	UV resistant, frosted poly-carbonate lens casing and high transmittance lens
POWER SUPPLY	Factory wired electronic LFD driver

APPLICATION CONSITION

AMBIENT TEMPERATURE RANGE

 -40°C to 45°C when fixture is suspended at least 18" from ceiling,
 -40°C to 40°C when fixture is surface mounted.

PROTECTION

UL 94: 5VA flame classification, IP66

COMPATIBLE MOUNTING

MOUNTING

Surface Mount

WARRANTY

SYSTEM WARRANTY - 5 YEARS

Eralux will warrant defective drivers, LEDs and boards for 5 years from the date of purchase. This warranty is valid only if the fixture is installed and used as per installation guides and specifications. If a defect is present, Eralux will send drivers and boards at no fee with a thorough replacement instructions along with instructions on the return of the defective parts back to Eralux.

LUMEN MAINTENANCE - L70 at 100,000 hours

Rated for 70% initial lumen output at 100,000 hours of operation, operated at 25°C ambient temperature; per guidelines published by the Illuminating Engineering Society (IES).

Discrete LFD

eralux[®] VADOR EVOLVE

LINEAR FIXTURES

Tri-proof Linear Fixture

DATE					
PROJECT NAME					
TYPE					
QTY					
ORDERING CODE	AE-SF-VDE-CA	-	-	-010-8XX	-

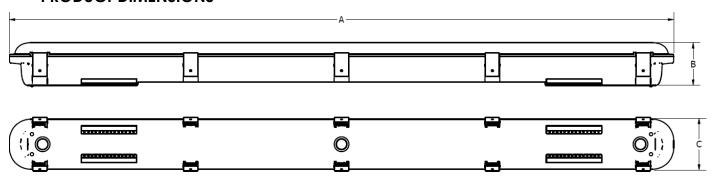
ORDERING GUIDE

EXAMPLE: AE-SF-VDE-CA-4-54/46/38-010-8XX

FIXTURE FAMILY	INPUT VOLTAGE	SIZE	POWER	CONTROLS	CRI & CCT	SENSOR/EMBB
AE-SF-VDE	CA	-	-	-010	-8XX	-
AE-SF-VDE VADOR EVOLVE Series Tri-proof linear fixture	CA 120-347Vac input voltage	2 feet: 23.6'' 600mm 4 feet: 47.2'' 1200mm 8 feet: 94.5'' 2400mm	25/20/15- 25/20/15 watts: 3,250/2,600/1,950 lumens 54/46/38- 54/46/38 watts: 7,020/5,980/4,940 lumens 90/75/65- 90/75/65 watts: 12,060/10,275/ 9,100 lumens	010- 0-10V dimming	8XX 80 CRI & 3500K/4000K/ 5000K CCT Switchable	-MS Microwave motion sensor with photoce -EM Emergency Battery Back-up (8W) -ME Microwave motion

CAUTION: If there are multiple fixtures connected to the same 0-10V dimming line, a 0-10V controller must be considered to enable consistent dimming across the fixtures. Failure to do so will lead to inconsistent dimming and behaviors in the fixtures. Single switch is not recommended for controlling multiple fixtures simultaneously.

PRODUCT DIMENSIONS



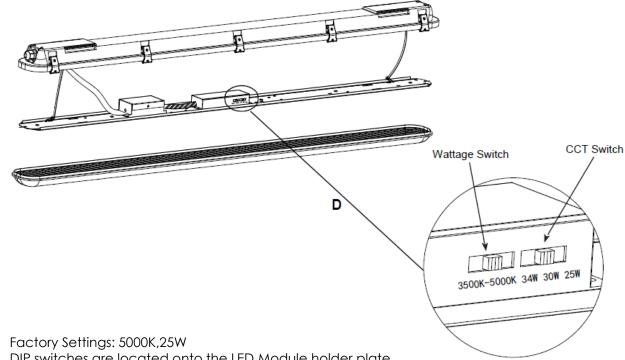
MODEL	HEIGHT (B)	LENGTH (A)	WIDTH (C)
2FT	3.1"	23.6"	3.7"
4FT	3.1"	47.2"	3.7"
8FT	3.1"	94.5"	3.7"

eralux°	
VADOR	EVOLVE

DATE PROJECT NAME **TYPE** OTY **ORDERING** AE-SF-VDE-CA -010-8XX CODE

LINEAR FIXTURES Tri-proof Linear Fixture

Field Adjustable Wattage & CCT



DIP switches are located onto the LED Module holder plate temperatures and 3 powers respectively, which can perform the desired color temperature and lumen output combination.

 Select a wattage and color temperature by sliding switch left or right respectively to the desired value.

MOTION SENSOR INFORMATION

The microwave sensor combines occupancy sensing with photocell. It enables any lighting manufacturer to deliver sensor-equipped fixtures with minimal engineering effort. It operates on I2V DC which can be supplied by a LED driver. Different mode can be selected according to different applications through RM5 I IR remote controller. The integrated photocell can switch the lights on and off for dusk to dawn control, so that lighting remains on overnight even without motion detection. Under photocell mode, set a lux threshold, light will automatically turn on when ambient light level is lower than this value, otherwise light turn off.

eralux® VADOR EVOLVE

LINEAR FIXTURES

Tri-proof Linear Fixture

DATE					
PROJECT NAME					
TYPE					
QTY					
ORDERING CODE	AE-SF-VDE-CA	-	-	-010-8XX	

LUMEN ESTIMATE

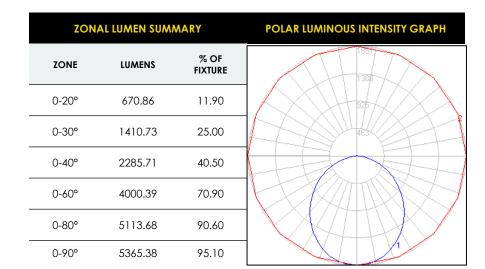
Lumen output varies based on CCT and CRI. An estimate of lumen output of the various CCT/CRI combinations, use correction factors as per table below:

LUMEN ESTIMATE ADJUSTME	ENT FACTORS			
ССТ	3000K	3500K	4000K	5000K
NORMAL (80CRI)	0.94	0.97	1	1.03

PHOTOMETRIC DATA

AE-SF-VDECA4-544638010-8XX 46W 3500K

- -3500K CCT
- -4FT
- -46 WATTS



AE-SF-VDECA4-544638010-8XX 46W 4000K

- -5000 CCT
- -4FT
- -46 WATTS

POLAR LUMINOUS INTENSITY	ZONAL LUMEN SUMMARY				
1428	% OF FIXTURE	LUMENS	ZONE		
即	11.80	688.21	0-20°		
475	24.90	1448.59	0-30°		
	40.30	2349.84	0-40°		
	70.80	4120.78	0-60°		
	90.50	5273.34	0-80°		
	95	5533.85	0-90°		

GRAPH

eralux[®] VADOR EVOLVE

LINEAR FIXTURES

Tri-proof Linear Fixture

DATE				
PROJECT NAME				
TYPE				
QTY				
ORDERING	AE-SF-VDE-CA	_	-010-8XX	

PHOTOMETRIC DATA

AE-SF-VDECA4-544638010-8XX 46W 3500K

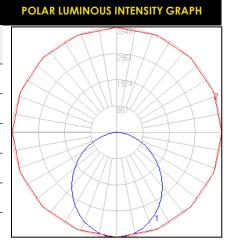
- -4000K CCT
- -4FT
- -46 WATTS

ZO	NAL LUMEN SUM	MARY	POLAR LUMINOUS INTENSITY GRAPH
ZONE	LUMENS	% OF FIXTURE	1410
0-20°	686.06	11.8	
0-30°	1443.27	24.9	
0-40°	2340.3	40.4	
0-60°	4101.8	70.7	
0-80°	5248.53	90.5	
0-90°	5508.31	95	

AE-SF-VDECA8-907565010-8XX 90W 4000K

- -4000 CCT
- -8FT
- -90 WATTS

ZON	ZONAL LUMEN SUMMARY				
ZONE	LUMENS	% OF FIXTURE			
0-20°	1429.81	74.58 40.4 722.6 90.6			
0-30°	3007.18	24.9			
0-40°	4874.58	40.4			
0-60°	8538.46	70.8			
0-80°	10922.6	90.6			
0-90°	11464.12	95.1			



DIMMER COMPATIBILITY LIST

0-10V Dimmer					
LUTRON NTSTV-DV					
LUTRON NFTV					
LUTRON DVTV					
LUTRON DVSTV					
LEVITON IP710					
LEVITON DS710					
LEGRAND RH4FBL3PW					

DLC MODELS

PRODUCT ID	DLC MODEL			
S-AXHITE	AE-SF-VDE-CA-8-90/75/65-010-8XX(-MS,-EM,Blank,Both)			
S-FV8DZH	AE-SF-VDE-CA-4-54/46/38-010-8XX(-MS,-EM,Blank,Both)			

eralux® **VADOR EVOLVE**

LINEAR FIXTURES

Tri-proof Linear Fixture

DATE					
PROJECT NAME					
TYPE					
QTY					
ORDERING CODE	AE-SF-VDE-CA	-	-	-010-8XX	

OVERVIEW



UL94-5VA STANDARD HOUSING

with the 5VA standard (highest flame rating in UL94 standard, proof of self-extinguishes materials) PC housing, wires can be connected directly inside of the housing without internal junction box or silicone conduit.

EASY ASSEMBLY AND MAINTAINANCE

Integrated lens and module plate make it easy to open fixtures for assembly.

FIELD ADJUSTABLE POWER & CCT

Power / CCT adjustable which makes it easy to fulfill any project requirement.



TRI-PROOF STRUCTURE

IP66 rated suitable for wet locations. All polycarbonate ensures strength of fixture structure while providing elegant look and finish.

SIMPLE DESIGN

Simple mounting bracket accessory included with fixture allows for surface mounting.

CLOSING CLASPS

Stainless steel, easy-to-use housing clips ensure waterproofing and LED fixture function.